

You may pick up the Supply List at the store. Supply List also included with registration confirmation.

BAG MAKING WORKSHOP DATES: Saturdays, May 20, or June 3 or August 5 TIME: 11:00AM-5:00PM

COST: \$45 Leather handle are also available for purchase.



This class is for all experience levels, Beginner bag makers to Advanced. Sewing experience is required. Ability to use sewing machine without assistance.

Instructor: Janae King

– Have you said to yourself "I want to sew a bag", but it seems scary and overwhelming...then come to Janae' King's Bag Making Workshop, where she will teach you all she knows about the bag making process. She will give you tips and tricks and even show you how to make a wallet, attach leather handles, and make your own key chain too. Janae has a wealth of knowledge from sewing over 200 bags. She says she can "sew them in her sleep" and we bet she can!

SUGGESTED PATTERNS: Any bag pattern by Janae' King or pattern from the book "Handmade Style" by Noodlehead. These are available for purchase at Whitlock's. You may also choose any bag pattern available for purchase at Whitlock's.

ANITA GOODESIGN TILE QUILT Instructor: Gari Kirk DATE: Thursdays—May 4, 11 & 18 (Three part class) TIME: 9:30AM-12:00PM COST: \$75 EXPERIENCE LEVEL: Beginners to Advanced. Need to be able to do machine embroidery.

This class is about learning the technique of using Tile Designs to make a quilt.

For this class you may use any Anita Goodesign Tile Quilt Design. The Cardinal pattern used for the store sample is unfortunately no longer available.



Go to <u>www.anitagoodesignonline.com</u> and choose a Tile Design. Whitlock's will be happy to order the design for you. Order your design by calling Whitlock's before April 13, 2017. We cannot guarantee delivery prior to the day of the first class unless the order is place before April 13.

FIRST CLASS: Thursday, May 4. In this class, you will be going over the steps to create a block. You will need to make several blocks at home before the second class.

SECOND CLASS: Thursday May 11. In this class, you will discuss how to sew the blocks together.

THIRD CLASS: Thursday May 18. In this class, you will discuss how to finish the quilt

See Supply List for a complete list of supplies.





You may pick up the Supply List at the store. Supply List also included with registration confirmation.

MOD SQUAD: 'PATCHWORK CITY' Instructor: Carole Kurth DATES: Tuesday(2nd Tuesday each month) May 9, June 13, July 11, August 8 TIME: 6:00PM-9:00PM COST: \$15 per evening

888-224-9912

503-585-7771



Experience Level: Intermediate

"What IS Modern guilting?" Here is a great way to find out! Featuring blocks emulating Portland city scenes, challenge yourself in a new colorway, + use up scraps and small bits, compare and show-off to the 'squad;' let's have F-U-N!

A new square of challenge fabric is included each month.

Book: Patchwork City by Elizabeth Hartman (Available at Whitlock's)

COLLAGE QUILTS DATES: Sunday June 11 & June 25 TIME: 1:00pm to 5:00PM COST: \$59

Experience Level: Intermediate to Advanced

The Collage artistry of Laura Heine will draw you in with its fresh new look! Embrace your inner hippiechick; don't be afraid to go outside the lines and let your creativity shine! We'll draw, and cut and fuse, and stitch and fuse some more--discover a pick-up truck, a sea-horse, tear-drop trailer, or maybe a BUFFALO, on your way to greatness!

Instructor: Carole Kurth

Purchase your supplies online BEFORE YOUR CLASS!*

Pattern AND Kit: Laura Heine collage pattern of your choice. Go online to www.fiberworksquilting.com Please note: Kits are also available here)

OR Fabric: from your stash.

*DO NOT PURCHASE FUSIBLE PRIOR TO CLASS!! (NO STEAM-A-SEAM)







You may pick up the Supply List at the store. Supply List also included with registration confirmation.

SCRAP-HAPPY: FIERCE LADIES!

Instructor: Carole Kurth

DATES: Sunday, May 7 & 21 TIME: 1:00pm to 5:00pm COST: \$59

Experience Level: Intermediate

This charming little wall quilt will have you dreaming about San Francisco...Sourdough, the ocean, Ghiradelli Square and Lombard Street! We'll construct small 'painted lady' houses; adding trim to dress them up!

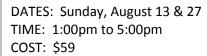
888-224-9912

503-585-7771

Pattern Needed: "Fierce Ladies," Available at Whitlock's.



Instructor: Carole Kurth



Experience Level: Intermediate

Houses in two sizes! Make either size in this two-part class. You'll be dreaming about the 'City by the Bay': Sourdough, the ocean, Ghirardelli Square and Lombard Street! We'll construct 'painted lady' houses; adding trim to dress them up!

Pattern Needed: "Fierce Ladies," --18" x 24"-tiny houses; wall-sized --OR--"Painted Ladies," -- larger houses; 60" x 72"—twin-sized

Pattern Needed: "Fierce Ladies," or "Painted Ladies." Available at Whitlock's.

(Please note: Painted Ladies WILL ONLY BE TAUGHT IN AUGUST!)







888-224-9912 503-585-7771

CLASSES MAY-AUGUST 2017

You may pick up the Supply List at the store. Supply List also included with registration confirmation.

QUILT CAMP 2017

since 1952

Instructor: Jeanette Pitalo

AGES 10-18 *COST: \$179

DATE: June 26-29 TIME: 9:00am-1:00pm

NO CAMP JULY 3-8 DUE TO THE SISTERS QUILT SHOW

DATE: July 10-13 TIME: 9:00am-1:00pm

DATE: July 17-20 TIME: 9:00am-1:00pm

DATE: July 24-27 TIME: 9:00am-1:00pm

DATE: July 31-Aug 3 TIME: 9:00am-1:00pm

DATE: August 7-10 TIME: 9:00am-1:00pm

DATE: August 14-17 TIME: 9:00am-1:00pm

Four Days of stitching fun! Make the Gemini quilt by Villa Rose. Approximately 70" x 84." Choose your own fabrics and let the sewing fun begin. Camp includes everything except the backing. Snacks and all other supplies are provided. Bring your own machine *or you can rent one from us.

Starting May 20 come into the store and receive the Villa Rose pattern and pick one Jelly Roll and 2 ½ yards of background fabric, 1 package twin size batting and choose a matching Perle Cotton for tying your quilt. This is covered in the cost of the class.


Your will need to purchase: Backing fabric. 42"-45" wide with 4 ½ yards or 108" wide with 2 ¼" yards.

All other supplies will be supplied in class. *A limited number of machines are available for rent. Please reserve early.

ADVANCED QUILT CAMP


AGES 10-18 *COST: \$98 PREREQUISITE: Three Regular Quilt Camps

DATE: August 21-25 TIME: 9:00am-1:00pm



Campers will learn to read a pattern. Then cut and piece following the directions. When top is finished learning to spray baste and quilt their top with a walking foot on their sewing machine. The final steps are squaring up then finish with binding. See supply list for list of items to be purchased prior to class.

*A limited number of machines are available for rent. Please reserve early. The cost is \$10.





CLASSES MAY-AUGUST 2017 Additional April Classes

You may pick up the Supply List at the store. Supply List also included with registration confirmation.

MORE CLASSES TO BE ANNOUNCED SOON!

QUILTING ON YOUR HOME MACHINE Instructor: Jeanette Pitalo DATES: Saturday, April 15 (9:30am-1:30pm) or Wednesday, May 31 (4:00pm-8:00pm) Any Make or Model of Machine Welcome COST: \$40



Quilting with your walking foot and free motion foot are the quilting techniques, along with tension, threads, needles and

ROTARY 101Instructor: Jeanette PitaloDATES: Saturday, April 22 (10-:00am-1:00pm) or Tuesday, May 23 (4:00pm-7:00pm)COST: \$15.00Experience Level: Beginner

Beginning rotary cutting, ruler, and mat work. Learn how to make a great 1/4" seam allowance while making a four-patch quilt block!





You may pick up the Supply List at the store. Supply List also included with registration confirmation.

CREATIVE CRAYON QUILTS DATE: Sundays, June 4 or July 16 TIME: 10:00AM-5:00PM COST: \$55 SUPPLY FEE: \$20

Terrie will teach you her new techniques, Melt-n-Blend and Brush-n-Blend, for coloring, tinting and shading fabric with Crayola cravons and colored pencils. After practicing on several fun and easy coloring exercises you are going to love the beautiful artistic results you can achieve with crayon and colored pencils on fabric. These techniques can be used to enhance and embellish any fusible applique or tinted embroidery pattern. You can color on white fabric or already dyed and printed fabric. Don't like to embroider. No problem. Terrie will show you alternative ways to finish your tinted projects. Using 3-4 different appliques, Terrie will demonstrate each technique for coloring and shading. Then students will color those same appliques. During the workshop there will be time for one-on-one instruction with Terrie as students would like. All fabric and fusible web is furnished by Terrie. The appliques you will be coloring will be given to you in class fused, traced, and ready to cut out and color. You can watch a short video of Terrie demonstrating her Melt-n-Blend technique on her website www.meltnblend.com. You are welcome to speak with Terrie personally about this class by phone 503-623-4376 or email terriesquilts@gmail.com.

Instructor: Terrie Kygar

OCEAN TRELLIS DATE: Sunday, June 4 & Sunday, June 11 TIME: 12:00 PM-3:00PM COST: \$59

Instructor: Rachael Harms

Love jelly rolls? Hate wasting fabric? This quilt uses up every thread of your jelly roll and creates a stunning quilt top. Join Rachael for two sessions to create this beauty. Pattern provided in class.

888-224-9912

503-585-7771

CRAFTERNOON for ages 7 and Up

TIME: Come In Between 2:00PM & 5:00PM

COST: \$7.00

KITS: Included in cost.

Dandelion Art

Instructor: Nanci Keatley

MAKE AND TAKE PROJECTS

June 16 Saucepan Birds (made from recycled kitchen ware)




August 11-Artsy Collages





July 14-No Sew Tote Bags (bring a tshirt to make a bag) & Cupcake Liner Crabs









You may pick up the Supply List at the store. Supply List also included with registration confirmation.

APRON CLASSES

Instructor: Nanci Keatley

888-224-9912

503-585-7771

Simple Osnaberg Apron

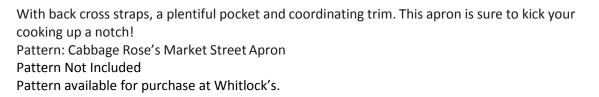
DATE: Saturday, June 17 TIME: 10:00am-2:00pm COST: \$35 AGES: 15+ Beginner



Make a simple apron for your favorite home chef or BBQ guru using Osnaberg fabric along with a coordinating print for the pocket! Pattern & instructions included Kit Available \$20

Cross Back Market Apron

DATE: Saturday, July 15 TIME: 10:00am-2:00pm COST: \$35 AGES: 15+ Beginner Plus



Vintage Style Easy On Apron

DATE: Saturday, August 12 TIME: 10:00am-2:00pm COST: \$35 AGES: 15+ Beginner Plus

> We're going to take a trip back in time with this adorable vintage style apron that can go from garden to kitchen to studio! Pattern: Indygo Junction's Easy On Apron Pattern Not Included Pattern available for purchase at Whitlock's.







You may pick up the Supply List at the store. Supply List also included with registration confirmation.

BOUNTIFUL BOOK PILLOW

Instructor: Nanci Keatley

DATE: Friday, May 19 TIME: 5:00pm-8:00pm COST: \$30 AGES: 15+ Beginner

> Work on your sewing skills as we make a terrific pillow with a pocket to hold a bounty of books for your resident bibliophile! Pattern & Instructions included

888-224-9912

503-585-7771

PILLOW TALK CLASS

Instructor: Nanci Keatley

DATE: June 2 or August 4 TIME: 5:00pm-8:00pm COST: \$30 AGES: 15+ Beginner Plus



Join Nanci in this fabulous class where we'll do more than just talk about pillows! You will learn to make a throw pillow in the fabric of your choice with a zippered closure. This is a great opportunity to use some bold print or other fabrics from your stash or even a couple of those fat quarters you've been eyeing! Pattern & instructions included.

SIMPLE SKIRT AGES: 15+ BEGINNER PLUS

DATE: Monday, August 7 TIME: 9:00am to 12:00pm COST: \$30.00 AGES: 15+ Beginner Plus



Come make a simple gathered skirt for the summer or get a head start on autumn in this fun class. Pattern & instructions included





888-224-9912 503-585-7771

CLASSES MAY - AUGUST 2017

You may pick up the Supply List at the store. Supply List also included with registration confirmation.

KIDS CLASSES

Instructor: Nanci Keatley

DATE: Saturday, July 22 & 29 TIME: 10:00am-2:00pm COST: \$80 AGES: 10+ EXPERIENCE LEVEL: Beginner Plus



Come join the fun in this two part class! Join Nanci as she teaches how to make pillowcases & pajama bottoms along with a couple of cozy extras to keep or use as gifts. Pattern & instructions included

ISEW KIDS SKIRT CLASS

Instructor: Nanci Keatley

DATE: Friday, June 16 or Friday, July 21 DATE: Monday, August 28 COST: \$30.00 AGES: 8+ EXPERIENCE LEVEL: Beginner Plus TIME: 9:00am to 12:00pm TIME: 2:00pm-5:00pm



Come make a simple gathered skirt for the summer or school time in this fun kid's class. Pattern & instructions included

iSEW KIDS SEWING BASICS

Instructor: Nanci Keatley

DATE: Mondays, July 10, July 17, July 24, July 31 TIME: 9:00am-1:00pm COST: \$150 AGES: 8+ EXPERIENCE LEVEL: Beginner iSew Kids

Our sewing 101 for kid's classes are just the thing for want to be sewers! We'll go over everything from needle threading and hand sewing to machine maintenance and zippers. Each week the students will finish a project to bring home. Snacks will be included each week along with some fun surprises!

Week 1- Needlebook/pin cushion Week 2- Tote bag Week 3- Appliqué pillow Week 4- Zipper bag





888-224-9912 503-585-7771

CLASSES MAY - AUGUST 2017

You may pick up the Supply List at the store. Supply List also included with registration confirmation.

KIDS CLASSES

ISEW KIDS BOUNTIFUL BOOK PILLOW

DATE: Monday, Aug 7 TIME: 2:00pm-5:00pm

COST: \$30 AGES: 8+ EXPERIENCE LEVEL: Beginner Plus



Work on your sewing skills as we make a terrific pillow with a pocket to hold a bounty of your favorite books!

Instructor: Nanci Keatley

iSEW KIDS APRON

Instructor: Nanci Keatley

DATE: Tuesday, Aug 15 TIME: 2:00pm-5:00pm

COST: \$35.00 AGES: 8+ EXPERIENCE LEVEL: Beginner Plus

Make a simple apron for your favorite home chef or BBQ guru using fabric along with a coordinating print for the pocket!



You may pick up the Supply List at the store. Supply List also included with registration confirmation.

CLUB HANDI QUILTER DATES: Saturday, May 13 TIME: 10:00AM-12:00PM COST: \$15 FREE with Handi Quilter MAP

Instructor: Jeanette Pitalo

888-224-9912

503-585-7771

If you are a longarm quilter, this is what you have been waiting for! A place to share ideas and solve problems. Find out the latest and greatest tools and tips. Come and join us for a fun filled time.

Bring Your Projects for Show and Tell.

CHILDREN'S CHARITY SEW AND SERGE DATES: Tuesday, May 9 No June, July or August TIME: 10:00AM-4:00PM

Instructor: Jeanette Pitalo



Want to learn new sewing and serging techniques while doing something worthwhile? Come help sew darling shorts, dresses, top and more-simple and sweet garments we can send to 3rd world countries to help clothe little girls. We will have patterns and fabric to use, but if you have fabric or trims you would like to donate, bring them with you. Don't forget your lunch, machine with all its' accessories (foot pedal & power cord too). We'd love to have you spend the day with us doing good for others. You'll feel so good when you're done!

PRO-STITCHER CLASS DATES: Saturday, May 13 TIME: 1:00PM-3:00PM COST: \$30

Instructor: Jeanette Pitalo

This is a terrific place to get all of your Pro-Stitcher questions answered. Join other Pro-Stitchers to learn new techniques from Jeanette and share ideas. She will also tell all about the newest tools and great tips. You may bring your laptop (optional).

HERE A CHICK. THERE A CHICK Instructor: Judy Hillman By Bonnie Sullivan with All Through the Night

DATE: Second Wednesdays—April 12, 2017 through September 13, 2017 TIME: 10:00am-12:00pm COST: \$20 per session KIT: \$195 Suggested Pearl Cotton Thread Kit \$14.50

Finished quilt is 36" X 42" **Experience Level: Confident Beginner**

This is easy, peasy, fun and simple. Your kit is fully precut, and the shapes are pre-fused. No mess. No fuss. Fabrics are Bonnie Sullivan's Woolies Flannel from Maywood Studio. Can it get any easier?

Each month you receive a kit with pre-fused applique pieces and background fabric. We will hand stitch the applique pieces in class. There are a number of stitches to learn as we go along that are all-simple. And guess what? There is a bonus project each month.

Students must pay for entire kit upon signing up. It is fully precut and includes the binding. There is also a thread and button kit available to order when you sign up. I recommend you pick it up as it makes life simple not having to hunt for the threads and buttons. And, simple is a good thing. The backing fabric is a separate kit. Please order and prepay prior to third class.







You may pick up the Supply List at the store. Supply List also included with registration confirmation.

FINISH IT FRIDAY 4:00-7:00PM SECOND FRIDAY OF EVERY MONTH

Join Jeanette to finish your work in progress on the Second Friday of each month! Bring those unfinished projects and your sewing machine to get to work!!

888-224-9912 503-585-7771

May 12, June 16, July 14, August 11 No Finish It Friday on June 9

Cost: \$15

Starts January 2017 and runs through December 2017.

MACHINE MADNESS

600-800 THIRD MONDAY OF EVERY MONTH LECTURE/DEMONSTRATION WITH JEANETTE

May 15, June 19, July 17, August 21

Plus a pattern/project sheet to take home every month

You'd have to be mad to miss all sorts of sewing tips for your home machine with Jeanette. Every month she will be sharing her years of experience to show you everything from beautiful buttonholes to flawless French seams to zippers & zig-zag plus even more of her amazing ideas to use your home machine to its fullest!

COST: \$15 PER SESSION OR \$120 PREPAID FOR 12 SESSIONS





Stop by between 3:00 & 7:00 and make a great 15-minute project. No RSVP necessary. These projects are easy enough for any skill level. Sewing machines and cutting equipment will be ready and waiting for you to create. Kits \$10 for the night's project.

888-224-9912 503-585-7771

Wednesday May 3 Wednesday June 7 Wednesday July 5 Wednesday August 2

BLOCK OF THE MONTH FIRST SATURDAY

Come and join us for the first Saturday Block of the Month. Yes, we know it's early, but it will be totally worth getting up for!

The first month's kit is \$10, and when you bring your finished block the following month, the kit is only \$5.

The quilt is from the book, "Vintage Quilt Revival". We will be making 12 out of the 24 blocks that are a modern twist on classics.

Door prizes, the latest in notions, plus we'll show you how to put them all together. Project sharing is a big part of the fun!

Starts January 2017 runs through December 2017

Cost: \$10

Saturday May 6 8:30-9:30 Saturday June 3 8:30-9:30 Saturday July 1 8:30-9:30 Saturday August 5 8:30-9:30





CLASS AND EVENTS POLICY

We are here to help you have a great experience.

REGISTRATION: It is necessary to pre-register for classes and events. Payment is due at time of registration and assures a seat in the class or event. Payment accepted in the store or over the phone by credit card.

REFUND: For Machine Mastery and Software Level Classes, we will refund a class fee up to five(5) days prior to the date of the class or transfer the fee to another date that the class is offered. For classes other than Machines Mastery and Software Level Classes, you need to cancel five (5) days prior to class to receive a refund. After 5 days, we cannot refund your registration; however, you may sit in a class taught by the same teacher. Refunds are not applicable to events.

CANCELLATION: From time to time, it may be necessary to cancel a class. Registration fee promptly refunded when a class cancels.

WAIT LIST: Placement on a wait list when class is full does not require payment in advance. Payment is due at the time a seat becomes available.

PARKING

PARKING OPTIONS:

Parking is available at the Chemeketa Parkade.

Parking on the street is for three hours. After three hours, it is necessary to move vehicle to another block and not on the same street.

There is a paid parking lot behind the store at the end of the alley or off Chemeketa.

Drop off your machine and supplies prior to parking by pulling into the alley next to the store. Please make sure not to block the sidewalk.

Whitlock's Loyalty Card: Receive a punch on the card for all notion and fabric purchases. The card is not eligible for a punch in combination with other discounts. When the card is completed, the value of the card is \$25 for the purchase of merchandise in the store. After completing five punched cards, you are eligible to step up to the \$30 punch card.

CLASS PRICING MACHINE MASTERY and SOFTWARE CLASSES

A Machine Mastery Class cost is \$15.00 per Level for machines purchased at Whitlocks. A \$15 in-store credit is issued on day of the class and is to be used on day of class only. A cash refund is not available.

Level Classes are included with purchase of the Machine Assurance Program (M.A.P.). Starting December 2016 customers have a choice of either a 10% discount on a regular price item or a punch on the loyalty card. Covered under the MAP program are notions and sew parts. The MAP program does not included fabric or precuts.

Specialty Software classes are offered from time-totime and the cost is listed with the class information.

Private classes are available for \$50.00 per hour Please contact store for more information or if you have any questions.